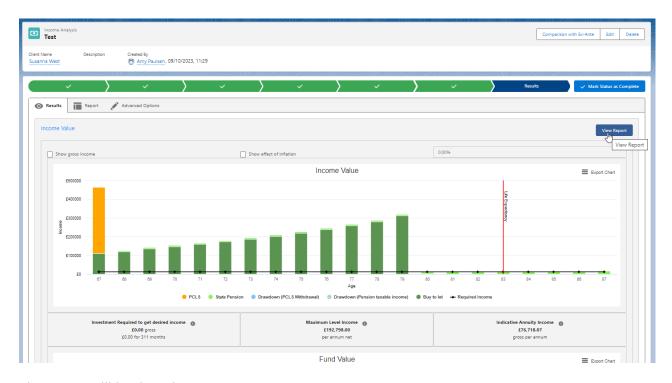
Income Analysis - Report

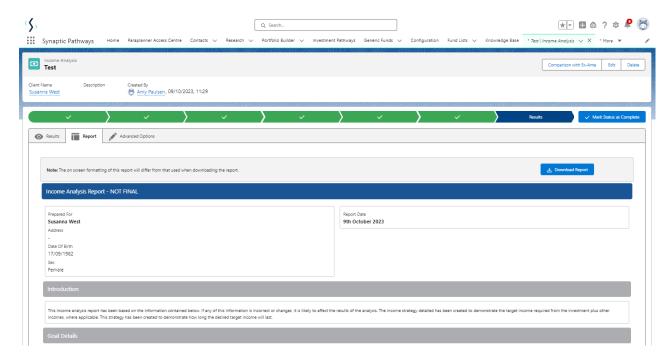
Last Modified on 13/02/2024 3:35 pm GMT

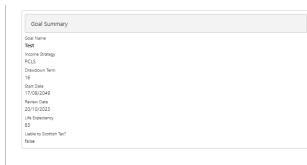
This article is a continuation of Income Analysis - Results - Export Charts

Once the Results screen has been reviewed, view the report through the **View Report** button:



The report will load on the screen:





Adviser Charges Recurring Annual Fee 0.5%

Growth Assumptions

Annual Fund Growth Rate Annual Inflation

Assumed Provider Product Charges

Initial Charge
0.2%
Annual Charge
0.2%
Reduction in Yield
0%

Plan Name
Royal London Pension
Aviva Wrap Pension Portfolio Projected Value £1,169,230.28 £252,337.07 £56,736.00

Total Fund Value £1,421,567,35 Initial Fund Value After Fees £1,411,116,38 PCLS Amount: (25,00 %) £352,779,10 Remaining Fund Value £1,058,337,28

Level Amount: £12,000.00
This annual income is assumed to be payable monthly in advance on a level basis.

Regular Amounts

No Regular Amounts entered.

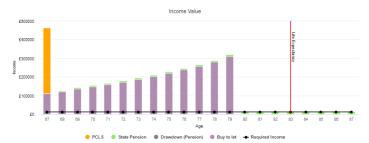
Single Amounts

No Single Amounts entered.

Name Date From	Age To	Frequency	Frequency Type	Amount (Gross)	Indexation	Taxable	Product Category
Buy to let 2017-10-05	80	Monthly	Advance	£1,000.00	996	Yes	Property

Pension Age 68 years 0 months Yearly Income £10,600.20 Indexation 2.5%

Additional State Pension not included in results.



Age	Drawdown (Pension taxable income)	*Drawdown (PCLS withdrawal)	Other Taxable Income	State Pension	Other Non Taxable Income	Required Income	Total Net Income
67	£0.00	£352,779.09	£187,858.40	£0.00	£0.00	£12,000.00	£540,637.49
68	£0.00	£0.00	£204,765.66	£10,710.60	£0.00	£12,000.00	£215,476.26
69	£0.00	£0.00	£223,194.54	£10,978.36	£0.00	£12,000.00	£234,172.90
70	£0.00	£0.00	£243,282.08	£11,252.84	£0.00	£12,000.00	£254,534.92
71	£0.00	£0.00	£265,177.50	£11,534.14	£0.00	£12,000.00	£276,711.64
72	£0.00	£0.00	£289,043.47	£11,822.50	£0.00	£12,000.00	£300,865.97
73	£0.00	£0.00	£315,057.32	£12,118.11	£0.00	£12,000.00	£327,175.43
74	£0.00	£0.00	£343,412.46	£12,421.09	£0.00	£12,000.00	£355,833.55
75	£0.00	£0.00	£374,319.60	£12,731.61	£0.00	£12,000.00	£387,051.21
76	£0.00	£0.00	£408,008.39	£13,049.86	£0.00	£12,000.00	£421,058.25
77	£0.00	£0.00	£444,729.10	£13,376.06	£0.00	£12,000.00	£458,105.16
78	£0.00	£0.00	£484,754.74	£13,710.47	£0.00	£12,000.00	£498,465.21
79	£0.00	£0.00	£528,382.67	£14,053.26	£0.00	£12,000.00	£542,435.93
80	£3,202.90	£0.00	£0.00	£14,404.62	£0.00	£12,000.00	£17,607.52
81	£0.00	£0.00	£0.00	£14,764.72	£0.00	£12,000.00	£14,764.72

