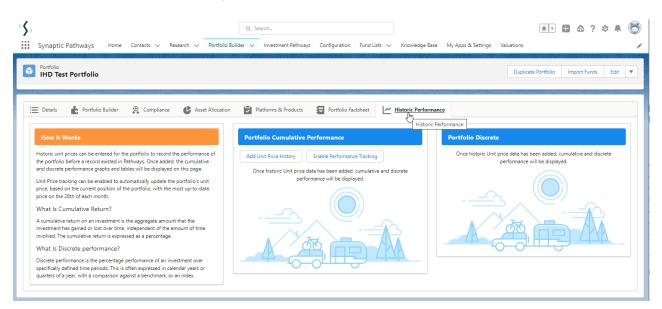
## In-House Discretionary - Historic Performance

Last Modified on 23/04/2024 11:45 am BST

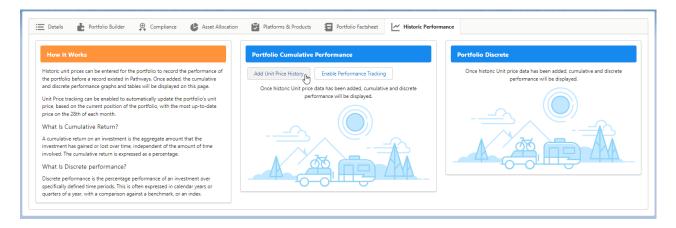
This article is a continuation of In-House Discretionary - Portfolio Factsheet

Within the In-House Discretionary Portfolio, Historic Performance can be added:



Historic unit prices can be added to the portfolio to record the performance before the record existed in Pathways.

## Click Add Unit Price History:



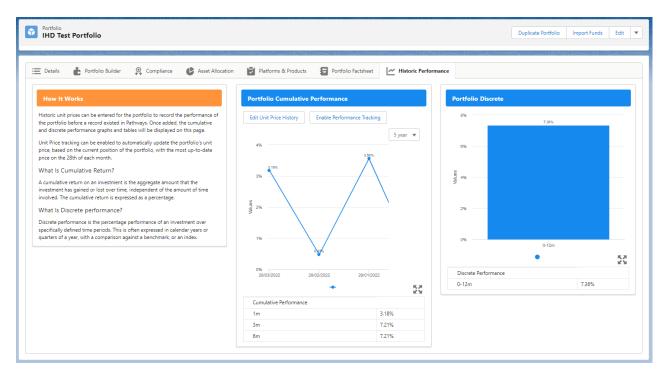
Enter the unit price from today's date:

Add Historic Unit Price Data									
Historic Unit Prices									
Price Date	~	Unit Price (£)	~	Discrete Monthly Performance	$\sim$				
28 Mar 2022		17.50		0.00	% —				
28 Feb 2022									
				Cancel	Save				

As the unit prices are added, the discrete monthly performance will be calculated and a new line will appear with the previous months date. Continue entering the past performance & **Save** once done:

Add Historic Unit Price Data									
Historic Unit Prices									
Price Date	$\sim$	Unit Price (£)	$\sim$	Discrete Monthly Performance $\lor$					
28 Mar 2022		£17.50		3.18% 个					
28 Feb 2022		£16.96		0.47% 个					
28 Jan 2022		£16.88		3.56% ↑					
28 Dec 2021		£16.30		0.00% —					
28 Nov 2021									
				Cancel	•				

The Portfolio Cumulative Performance and Portfolio Discrete Performance will be displayed:



Enable Performance tracking for the system to automatically update the unit price history going forward:

